






30SQ045-D/30SQ045-C SCHOTTKY BARRIER RECTIFIER



Features

- 200°C T_J operation
- Super-high speed & low noise switching
- Low voltage drop
- High purity, high temperature epoxy encapsulation for enhanced mechanical strength and moisture resistance
- Guard ring for enhanced ruggedness and long term reliability
- Planar Schottky technology
- · Terminals finish: Tin Lead-free plated
- This is a Pb Free Device
- All SMC parts are traceable to the wafer lot
- · Additional testing can be offered upon request

Circuit Diagram



Applications

- DC-DC converters
- AC adapter
- High frequency rectification circuit
- Bypass diodes

Maximum Ratings(limiting values, at 25 °C unless otherwise specified)

Characteristics	Symbol	Condition	Max.	Units
Peak Repetitive Reverse Voltage Working Peak Reverse Voltage DC Blocking Voltage	V _{RRM} V _{RWM} V _R	-	45	V
Average Rectified Forward Current	I _{F (AV)}	T _C = 120°C, In DC	30	Α
Peak One Cycle Non-Repetitive Surge Current	I _{FSM}	8.3 ms, half Sine pulse	350	А

Electrical Characteristics:

Characteristics	Symbol	Condition		Тур.	Max.	Units
Peak Forward Voltage*	V _{FM}	I _{FM} =30.0A,Ta=25℃		0.51	0.55	V
Dook Doverso Current*			Ta=25℃	0.05	0.5	A
Peak Reverse Current*	I _{RRM2}	$V_{RM}=V_{RRM}$	Ta=100℃	-	50	mA
Junction Capacitance	Ст	$@V_R = 5V, T_C = 25 °C$ $f_{SIG} = 1MHz$		1495	-	pF
Thermal Resistance	R _{ӨЈ-с}	Between junction and case		1.8	-	°C/W

^{*} Pulse width < 300 µs, duty cycle < 2%

- China Germany Korea Singapore United States •
- http://www.smc-diodes.com sales@ smc-diodes.com •







Thermal-Mechanical Specifications:

Characteristics	Symbol	Condition	Specification	Units
Junction Temperature IN DC Forward Mode, without reverse bias, t ≤1 h	TJ	-	-55 to +200	°C
Storage Temperature	Tstg	-	-55 to +150	°C
Approximate Weight	wt	30SQ045-D 30SQ045-C	2.6 3	g
Case Style	R-7			

Ratings and Characteristics Curves

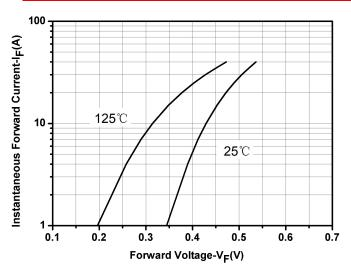


Fig.1-Typical Forward Voltage Characteristics

Fig.2-Typical Reverse Characteristics

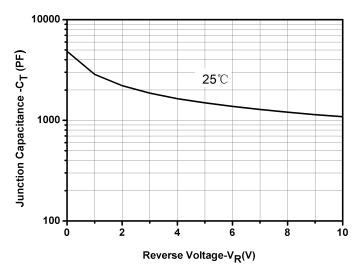


Fig.3-Capacitance vs. Reverse Voltage

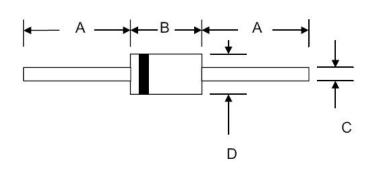
- China Germany Korea Singapore United States
 - http://www.smc-diodes.com sales@ smc-diodes.com •





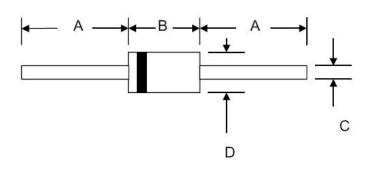


Mechanical Dimensions R-7(30SQ045-D)



SYMBOL	Millin	neters	Inches		
STWIBUL	Min.	Max.	Min.	Max.	
А	15.00	-	0.590	-	
В	8.60	9.10	0.340	0.360	
С	1.90	2.10	0.075	0.083	
D	8.60	9.10	0.340	0.360	

Mechanical Dimensions R-7(30SQ045-C)



CVMDOL	Millim	neters	Inches		
SYMBOL	Min.	Max.	Min.	Max.	
А	24.5	-	0.965	-	
В	8.60	9.10	0.340	0.360	
С	1.90	2.10	0.075	0.083	
D	8.60	9.10	0.340	0.360	





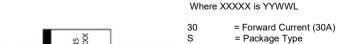


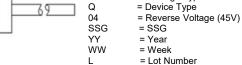
Ordering Information

Device	Package	Shipping
30SQ045-D	R-7(Pb-Free)	800pcs / reel
30SQ045-C	R-7(Pb-Free)	800pcs / reel
30SQ045-DTR	R-7(Pb-Free)	800pcs / reel

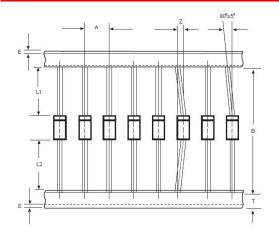
For information on tape and reel specifications, including part orientation and tape sizes, please refer to our tape and reel packaging specification.

Marking Diagram





Carrier Tape Specification R-7



SYMBOL	Millimeters			
STWIBUL	Min.	Max.		
Α	9.50	10.50		
В	50.9	53.9		
Z	-	1.20		
Т	5.60	6.40		
E	-	0.80		
IL1-L2I	-	1.0		







DISCLAIMER:

- 1- The information given herein, including the specifications and dimensions, is subject to change without prior notice to improve product characteristics. Before ordering, purchasers are advised to contact the SMC Diode Solutions sales department for the latest version of the datasheet(s).
- 2- In cases where extremely high reliability is required (such as use in nuclear power control, aerospace and aviation, traffic equipment, medical equipment, and safety equipment), safety should be ensured by using semiconductor devices that feature assured safety or by means of users' fail-safe precautions or other arrangement.
- 3- In no event shall SMC Diode Solutions be liable for any damages that may result from an accident or any other cause during operation of the user's units according to the datasheet(s). SMC Diode Solution assumes no responsibility for any intellectual property claims or any other problems that may result from applications of information, products or circuits described in the datasheets.
- 4- In no event shall SMC Diode Solutions be liable for any failure in a semiconductor device or any secondary damage resulting from use at a value exceeding the absolute maximum rating.
- 5- No license is granted by the datasheet(s) under any patents or other rights of any third party or SMC Diode Solutions.
- 6- The datasheet(s) may not be reproduced or duplicated, in any form, in whole or part, without the expressed written permission of SMC Diode Solutions.
- 7- The products (technologies) described in the datasheet(s) are not to be provided to any party whose purpose in their application will hinder maintenance of international peace and safety nor are they to be applied to that purpose by their direct purchasers or any third party. When exporting these products (technologies), the necessary procedures are to be taken in accordance with related laws and regulations..